





1-800-367-1492 · www.cpcsigns.com











Go to www.cpcsigns. com to find more Special Leaend School Sians.





NO PARKING BUS LOADING ZONE

STOP/STOP School Crossing Hand Paddles

SHP1818ST040(X)NH - 18" x 18" .040" Aluminum Paddle Head Sheeting (X): (B) Non-Reflective | (E) Engineer Grade Prismatic (H) High Intensity Prismatic

Handle HPHANDLE10 10" Galvanized Steel Conduit (Sold Separately) Vynafoam Grip HPZFOAMGRIP (Sold Separately)



Add Blinking Solar





S1218R7309HA

BEGIN

HIGHER

FINES

ZONE

S2430R210HA

7:30-8:30 AM

S2410S41PHA *Specify times

30-3:30 PM

RESERVED FOR SCHOOL BUSES

S1218R7323HA

Replacement Requirements*

School Zone Signs MUST be Fluorescent Yellow-Green

School Zone Signs for the best overall value and warranty.

Diamond Grade. To stay in compliance with the MUTCD, we

recommend using: **3M** FYG Diamond Grade Cubed for all

Are Your Signs Bright Enough?

Fluorescent Yellow Green DG3 (FYG)

STATE

LAW

STOP

FOR

Damaged or missing school zone signs should be replaced or repaired within 3 working days of the agency having notice of them missing, down or damaged. Some signs may warrant faster replacement based on nature of sign. *Maintenance of Signs and Sign Support: FHWA-SA-09-025



S3030S313AG S3636S313AG

SCHOOL

BUS TURN

AHEAD

\$3030\$323AG

S3636S323AG

20 MPH

BUSES ONLY

NO

PARKING

SCHOOL

HOURS

S1218R7217HA

STUDENT

PARKING

S1218R7360HA

SLSPBP73041218HA ZONE

END **END SCHOOL** S2430S52HA

SCHOOL SPEED LIMIT

S2430S53HA

FINES

HIGHER S2418R26PHA

> **END HIGHER FINES** ZONE

S2430R211HA

WHEN **FLASHING**

DAYS

S2410S44PHA

MON-FRI S2410S46PHA

S2410S42PHA











FLASHING

S2448S51(XX)FH3A

*Specify Speed

S3030S45(XX)H3AG S3636S45(XX)H3AG *Specify Speed



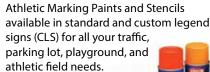
S3030S45A(XX)3AG 3636S45A(XX)3AG *Specify Speed

AHEAD

S2412W169P3AG



Athletic Marking Paint & Stencils









S1236R16AH3AG S1236R16H3AG









S2412W166PL3AG S3018W166PL3AG





S3018S47P3AG



S3018W162AP3AG *Specify FEET

S3018W167PR3AG

\$2412W162AP3AG

S2408S43P3AG





S2412W167PL3AG S3018W167PL3AG

Stickers, Decals & Tags

Bumper Stickers, Parking Permits, Polyester Decals & Vinyl Decals

Available in many standard colors and sizes with customized graphics for your school or college.



Property Signs



S1218PC236HA



DRUG FREE **GUN FREE** TOBACCO FREE

S1824PC230HA



S1824PC235HA

STUDENT DROP-OFF AND PICK-UP AREA

S1824PC200HA



S1218S36HA



S1218PC250HA

PLAYGROUND RULES

DO NOT USE BOU





SCHOOL PROPERTY RULES ENFORCED 🚯 NO ALCOHOL

(A) NO WEAPONS

🖎 NO SMOKING

💫 NO VAPING

🥦 NO DRUGS



Go to www.cpcsigns.com to find more Special Legends for School Zone Signs.



FACULTY PARKING ONLY **PERMIT** REQUIRED



SCHOOL

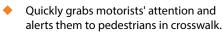


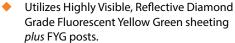






In-Street Pedestrian Crosswalk Signage





12" x 36" Yield to Pedestrian -or- Stop for Pedestrian signs are constructed of durable plastic.

52" X-Tube Rigid Upright with Sign

| PART # | LEGEND |
|--------------------|-----------------------------|
| RPOFPIPX50WHTSS603 | YIELD to Ped - Double Faced |
| RPOFPIPX50WHTSS602 | YIELD to Ped - Single Faced |
| RPOFPIPX50WHTSS605 | STOP for Ped - Single Faced |
| RPOFPIPX50WHTSS604 | STOP for Ped - Double Faced |
| | |



Children and other pedestrians are at risk when crossing the street every single day.

42" EFX FYG Flexible Safety Post with Sign

| PART# | LEGEND | |
|--|-----------------------------|--|
| RPOFPIPFG342FLGFX613 | YIELD to Ped - Double Faced | |
| RPOFPIPFG342FLGFX612 | YIELD to Ped - Single Faced | |
| RPOFPIPFG342FLGFX615 | STOP for Ped - Double Faced | |
| RPOFPIPFG342FLGFX614 | STOP for Ped - Single Faced | |
| Choose Sign from above to use with the Banana Base or Fixed Base | | |
| RPOFZPBASEBANANA | 35# Portable Banana Base | |
| RPOFZPFG300BAFYG | Fixed Base | |

| RPOFZPBASEBANANA | 35# Portable Banana Base | |
|------------------|--------------------------|--|
| RPOFZPFG300BAFYG | Fixed Base | |
| RHSMSCA3840 | Asphalt Anchor Bolt | |
| RHSMSCA3825 | Concrete Anchor Bolt | |
| RPOFZPFG300XPINS | Post Pins (Box of 50) | |

The 300 FYG Fixed Base for fixed installations where the post and base will remain on the road surface for an extended period of time

Bases are constructed of a UV stable, high impact plastic. Safety posts are mounted to the base with two nylon locking pins. Bases are secured to the roadway with either epoxy or bolts.

In-Street Pedestrian Crosswalk Signage

STATE

LAW

STOP

FOR

WITHIN CROSSWALK





STATE

LAW

WITHIN CROSSWALK









Quick Release Base



reactive spring system.

PACT recovery

The One Base attaches to quick release post types.

In-Street Pedestrian Crosswalk Signage provides enhanced conspicuity at un-signalized intersections in order to alert motorists to local laws concerning yielding to or stopping for pedestrians in crosswalks.

Quick Release Mounting Style Post w/Sign FEATURES exclusive patented, anti-twist

| PART# | Legend | Sign Faces |
|---------------|-----------------------|--------------|
| RPOFPIIPDSTDQ | STOP for Ped | Double Faced |
| RPOFPIIPDYDDQ | YIELD to Ped | Double Faced |
| RPOFPIIPDYDSQ | YIELD to Ped | Single Faced |
| RPOFPIIPSSTDQ | (SCHOOL) STOP for Ped | Double Faced |
| RPOFPIIPSYDDQ | (SCHOOL) YIELD to Ped | Double Faced |
| RPOFPIIPSYDSQ | (SCHOOL) YIELD to Ped | Single Faced |

Choose Sign from above to use with a Base below

| PART # | Description |
|-----------------|--|
| RPOFZIQRFBASEBK | Quick Release Base - Surface Mount |
| RPOFZIQRPBASE | Portable One Base - 100% Recycled Rubber |
| RPOFZIQRPPIN | Quick Release Replacement Pin |

Portable School Zone Signage

Fixed Base

Easy Fold Sandwich Boards

Find a full line of standard and custom options @ www.cpcsigns.com

Fixed Mounting Style Post w/Sign

| PART# | Legend | Signs Faces |
|---------------|-----------------------|--------------|
| RPOFPIIPDSTDF | STOP for Ped | Double Faced |
| RPOFPIIPDSTSF | STOP for Ped | Single Faced |
| RPOFPIIPDYDDF | YIELD to Ped | Double Faced |
| RPOFPIIPDYDSF | YIELD to Ped | Single Faced |
| RPOFPIIPSSTDF | (SCHOOL) STOP for Ped | Double Faced |
| RPOFPIIPSYDDF | (SCHOOL) YIELD to Ped | Double Faced |

Choose Sign from above to use with a Base below

| PART # | Description |
|--------------|--|
| RPOFZISMFBBK | Fixed Base - Surface Mount |
| RHSMSLS12 | Anchor Kit with 4 lag screws (installs 1 base) |

Blinker Beacons™

Vertically Mounted Dual Solar Flashing LED Beacons Adds visibility

- Solar Powered, no electric bills, virtually maintenance free
- Low cost installation (no trenching or wiring)
- Patented Auto Bright™ circuitry automatically adjusts brightness levels, maintaining optimal LED output and extending battery life







School Zone Sign MUTCD Regulations

Are Your Signs **BIG ENOUGH?**

MUTCD 2009 CHAPTER 7B Table 7B-1 p. 733

Larger signs are required throughout the 2009 MUTCD.

Are Your Signs BRIGHT ENOUGH?

Fluorescent Yellow Green sheeting is required for ALL School Zone Warning Signs.

COMPLIANCE REQUIRED

as signs are being replaced or refurbished because they are damaged, missing, or no longer serviceable for any reason.

For more information, call customer service, visit our website: www.cpcsigns.com or the official MUTCD website: http://mutcd.fhwa.dot.gov

Are Your Signs CORRECT?

There are new signs in every section of the 2009 MUTCD, as well as, many signs that are no longer an option.













. .

The S2-1 School Advance Crossing sign has been replaced by the S1-1 School Crossing sign combined with the W16-9 AHEAD, the W16-2 500 FEET, or the W16-7 Arrow Plaque.

END SCHOOL ZONE END SCHOOL SPEED LIMIT The S5-3 END SCHOOL SPEED LIMIT or S5-2 END SCHOOL ZONE sign is required at the end of reduced school speed limit zone.

SCHOOL BUS STOP AHEAD



The S3-1 School Bus Stop Ahead (words) has been replaced by the NEW S3-1 School Bus Stop Ahead Symbol.



NEW S3-1

LBCSCHOOL2



VOICE: 1-800-367-1492 • FAX: 1-800-206-3444 sales@cpcsigns.com • www.cpcsigns.com